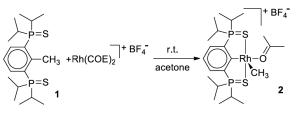
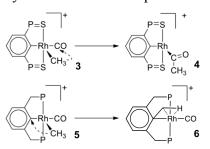
Ligand effect on the electronic structure and reactivity of rhodium pincer complexes

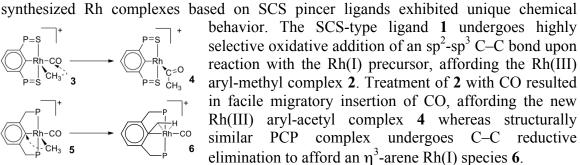
Irena Efremenko¹, Michael Montag¹, Jan M. L. Martin¹, David Milstein¹

¹Department of Organic Chemistry, Weizmann Institute of Science, Israel

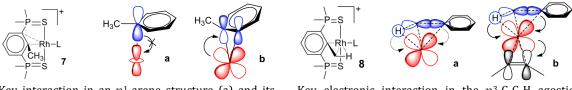
Selective activation of strong C-H and C-C bonds is one of the fundamental challenges of modern organometallic chemistry. pincer frameworks Stable provide the opportunity for mechanistic insights on such reactions. Recently







High-level DFT study of the SCS and PCP complexes vis-à-vis their reactions in solutions demonstrated that enhanced electron density on S atom rises its electrophilicity, so that in the SCS and PCP ligands Rh-bound S and P atoms have large opposite charges. This results in different oxidation state of the Rh atom, Rh(III) in the PCP aryl-methyl complexes and Rh(V) in their SCS analogs. Excessive electron density in the SCS system determines the thermodynamic selectivity for C-C over C-H cleavage, as it is attributed to the higher electronegativity of a methyl vs. hydride ligand. It also gives rise to formation of two pre-cleaved intermediates: an η^2 arene complex 7 with no bonding between the metal and the methyl moiety and a novel η^3 -C-C-H agostic complex 8, the immediate precursor for both observed C-C and unobserved C-H bond cleavage.



Key interaction in an n¹-arene structure (a) and its stabilization by electron transfer to the arene ring, leading to an η^2 -arene structure (b) in intermediate 7.

Key electronic interaction in the n3-C-C-H agostic intermediate 8 (a) and its stabilization by cis-2butene through metal-to-olefin electron transfer (b).

Higher Rh oxidation state decreases Rh \rightarrow CO π backdonation and weakens Rh-CO bonding in the SCS system. In contrast, stronger Rh-CO bonding in the PCP system causes enhanced $CO \rightarrow Rh \rightarrow phenyl \sigma$ donation that weakens the Rh-C_{ipso} bond. These effects determine different direction for migration of the methyl group in the carbonyl complexes 3 and 5.